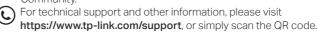


Installation Guide

PoE Injector and PoE Splitter

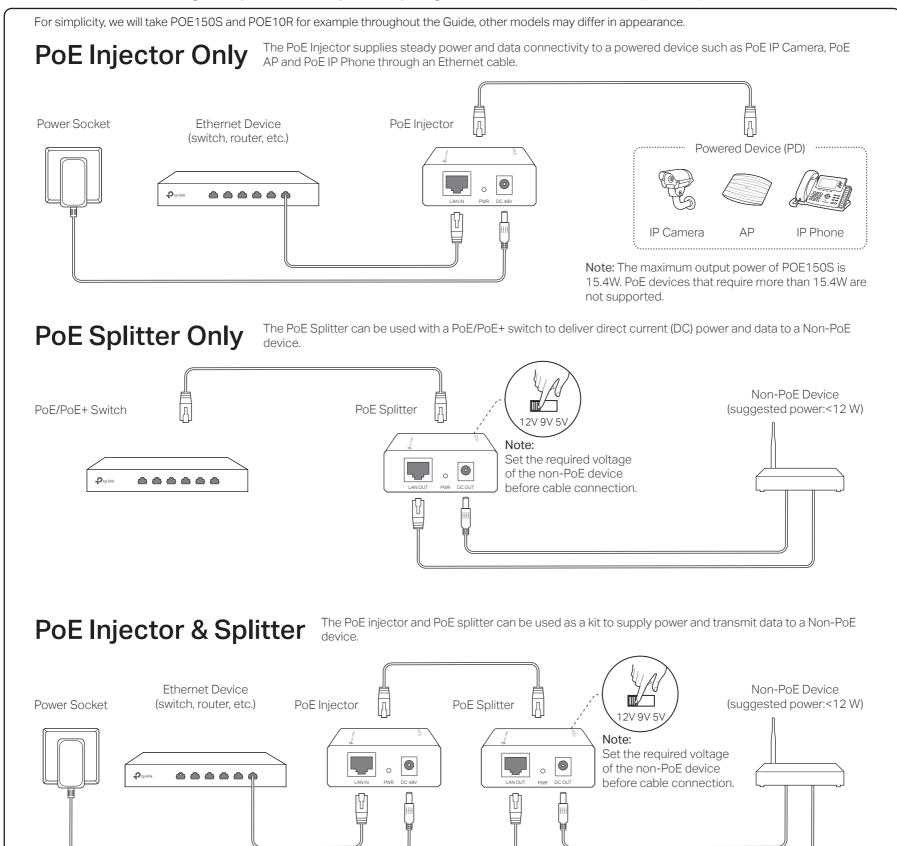
To ask questions, find answers, and communicate with TP-Link users or engineers, please visit https://community.tp-link.com to join TP-Link Community.





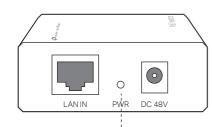
© 2023 TP-Link 7106510639 REV6.20.0

Some models featured in this guide may be unavailable in your country or region. For local sales information, visit https://www.tp-link.com.



Power LED Explanation

PoE Injector:



On: Supplying power normally Off: No power supply

FAQ

Q1. Can the PoE injector supply power to a PoE device which doesn't have a gigabit PoE port?

A: Yes. All RJ45 ports of the PoE injector support 10/100/1000 Mbps auto-negotiation.

Q2. What can I do if my PoE injector doesn't supply power to the powered device or the supplied power is unstable?

A1: Ensure the PD is PoE-compliant and its connecting port supports the PoE function.

A2: Ensure the power consumption of the PD doesn't exceed 15.4 W, otherwise the overload protection of the PoE injector will be activated. The quality and length of the Ethernet cable may influence the reception of the power supply.

Q3. Must I use the PoE injector together with the PoE splitter?

A: No. The PoE injector can supply power to all PDs support PoE function. The PoE splitter is used with a PoE switch or the PoE injector to supply power to a non-PoE device.

Q4. The Power LED of PoE injector is not lit.

A1: Ensure the power cord is connected the PoE injector with power source properly.

A2: Ensure the power consumption of the PD doesn't exceed 15.4 W, otherwise the PoE injector will activate the overload protection and the power will be cut off.

Safety Information

- Keep the device away from water, fire, humidity or hot environments
- Do not attempt to disassemble, repair, or modify the device. If you need service, please contact us.
- Do not use any other chargers than those recommended.
- Do not use damaged charger or USB cable to charge the device.
- Adapter shall be installed near the equipment and shall be easily accessible.

Please read and follow the above safety information when operating the device. We cannot guarantee that no accidents or damage will occur due to improper use of the device. Please use this product with care and operate at your own



FCC compliance information statement

Component Name	Model			
I.T.E. POWER SUPPLY	T480038-2B1			
Product Name: PoE Splitter				

Model Number: POE10R Responsible party:

TP-Link USA Corporation

Address: 10 Mauchly, Irvine, CA 92618 Website: https://www.tp-link.com/us/

Tel: +1 626 333 0234

Fax: +1 909 527 6804

This equipment has been tested and found to comply with the limits for a Class B digital device, pursuant to part 15 of the FCC Rules. These limits are designed to provide reasonable protection against harmful interference in a residential installation. This equipment generates, uses and can radiate radio frequency energy and, if not installed and used in accordance with the instructions, may cause harmful interference to radio communications. However, there is no guarantee that interference will not occur in a particular installation. If this equipment does cause harmful interference to radio or television reception, which can be determined by turning the equipment off and on, the user is encouraged to try to correct the interference by one or more of the following measures:

- · Reorient or relocate the receiving antenna.
- Increase the separation between the equipment and receiver
- $\bullet \ \, \text{Connect the equipment into an outlet on a circuit different from that to which the receiver is connected.}$ • Consult the dealer or an experienced radio/ TV technician for help

This device complies with part 15 of the FCC Rules. Operation is subject to the following two conditions

2) This device must accept any interference received, including interference that may cause undesired operation Any changes or modifications not expressly approved by the party responsible for compliance could void the user's

authority to operate the equipment. We, TP -Link USA Corporation, has determined that the equipment shown as above has been shown to comply with the applicable technical standards, FCC part 15. There is no unauthorized change is made in the equipment and the

equipment is properly maintained and operated.

FCC compliance information statement

TP-Link USA Corporation

Address: 10 Mauchly, Irvine, CA 92618

Website: https://www.tp-link.com/us/

Tel: +1 626 333 0234 Fax: +1 909 527 6804

This equipment has been tested and found to comply with the limits for a Class B digital device, pursuant to part 15 of the FCC Rules. These limits are designed to provide reasonable protection against harmful interference in a residential installation. This equipment generates, uses and can radiate radio frequency energy and, if not installed and used in accordance with the instructions, may cause harmful interference to radio communication. However, there is no guarantee that interference will not occur in a particular installation. If this equipment does cause harmful interference to radio or television reception, which can be determined by turning the equipment off and on, the user is encouraged to try to correct the interference by one or more of the following measures:

• Reorient or relocate the receiving antenna. • Increase the separation between the equipment and receiver

- · Connect the equipment into an outlet on a circuit different from that to which the receiver is connected · Consult the dealer or an experienced radio/ TV technician for help.

This device complies with part 15 of the FCC Rules. Operation is subject to the following two conditions: 1) This device may not cause harmful interference.

2) This device must accept any interference received, including interference that may cause undesired operation

Any changes or modifications not expressly approved by the party responsible for compliance could void the user's authority to operate the equipment. We, TP-Link USA Corporation, has determined that the equipment shown as above has been shown to comply with the

applicable technical standards, FCC part 15. There is no unauthorized change is made in the equipment and the equipment is properly maintained and operated.

Продукт сертифіковано згідно с правилами системи УкрСЕПРО на відповідність вимогам нормативних документів та вимогам, що передбачені чинними законодавчими актами України.



Industry Canada Statement CAN ICES-3 (B)/NMB-3(B)

CE Mark Warning This is a class B product. In a domestic environment, this product may cause radio interference, in which case the

user may be required to take adequate measures

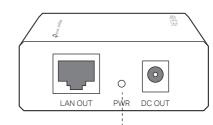


BSMI Notice (For POE150S)

- 請使用原裝電源供應器或只能按照本產品注明的電源類型使用本產品。 ■ 清潔本產品之前請先拔掉電源線。請勿使用液體、噴霧清潔劑或濕布進行清潔。
- 注意防潮,請勿將水或其他液體潑灑到本產品上。
- 插槽與開口供通風使用,以確保本產品的操作可靠並防止過熱,請勿堵塞或覆蓋開口。
- 請勿將本產品置放於靠近熱源的地方。除非有正常的通風,否則不可放在密閉位置中。 請不要私自拆開機殼或自行維修,如產品有故障請與原廠或代理商聯繫
- 限用物質含有情況標示聲明書

	限用物質及其化學符號					
產品元件名稱	鉛 Pb	鎘 Cd	汞 Hg	六價鉻 Cr ⁺⁶	多溴聯苯 PBB	多溴二苯醚 PBDE
CB	0	0	0	0	0	0
小殻	0	0	0	0	0	0
電源供應器	-	0	0	0	0	0
其他及其配件	=	0	0	0	0	0
描考1:"○"系指該項限用物質之百分比含量未超出百分比含量基準值。 描考2:" - " 系指該項限用物質為排除項目。						

PoE Splitter:



On: Connected to PSE correctly Off: No PSE is connected

Specifications

Standards

General Specifications

LED	PWR
Cable Type	UTP/STP of Cat. 5 or above (based on the standards that the connected devices comply with)
Doubo	POE150S: • 10/100/1000 Mbps Auto-Negotiation RJ45 LAN IN Port • 10/100/1000 Mbps Auto-Negotiation RJ45 POWER+DATA OUT Port • DC 48 V Power Input Port
Ports	
	POE10R:

IEEE 802.3i, IEEE802.3u, IEEE 802.3ab, IEEE 802.3af

- 10/100/1000 Mbps Auto-Negotiation RJ45 POWER+DATA
- 10/100/1000 Mbps Auto-Negotiation RJ45 LAN OUT Port
- 5V / 9V / 12V DC OUT Power Output Port

Environmental and Physical Specifications

	· ·· y ·· · · · · · · · · · · · · · · ·
Operating Temperature	0°C to 40°C (32°F to 104°F)
Storage Temperature	-40°C to 70°C (-40°F to 158°F)
Operating Humidity	10% to 90% non-condensing
Storage Humidity	5% to 90% non-condensing

EU Declaration of Conformity

TP-Link hereby declares that the device is in compliance with the essential requirements and other relevant provisions of directives 2014/30/EU, 2014/35/EU, 2009/125/EC, 2011/65/EU and (EU)2015/863. The original EU declaration of conformity may be found at https://www.tp-link.com/en/ce.

UK Declaration of Conformity

TP-Link hereby declares that the device is in compliance with the essential requirements and other relevant provisions of the Electromagnetic Compatibility Regulations 2016 and Electrical Equipment (Safety) Regulations 2016. The original UK Declaration of Conformity may be found at https://www.tp-link.com/support/ukca

Продукт сертифіковано згідно с правилами системи УкрСЕПРО на чинними законодавчими актами України.

Explanation of the symbols on the product label

Symbols may vary from products. The label is at the bottom of the product. Explanation Symbol ClassII equipment Ψ Class II equipment with functional earthing Alternating current ___ Direct current ♦⊕♦ Polarity of d.c. power connector For indoor use only Dangerous voltage /1\ Caution, risk of electric shock (VI) **Energy efficiency Marking** Protective earth Earth Frame or chassis Φ Functional earthing <u>M</u> Caution, hot surface Caution i Operator's manual Stand-by "ON"/"OFF" (push-push) Fuse Fuse is used in neutral N This product bears the selective sorting symbol for Waste electrical and electronic equipment (WEEE). This means that this product must be handled pursuant to European directive 2012/19/EU in order to be recycled or dismantled to minimize its impact on the environment. User has the choice to give his product to a competent recycling organization or to the retailer when he buys a new electrical or electronic equipment. Caution, avoid listening at high volume levels for long periods Disconnection, all power plugs

Switch of mini-gap construction

(for other versions except US)

Switch of micro-gap construction (for US version) Switch of micro-gap /micro-disconnection construction

Switch without contact gap (Semiconductor switching device)