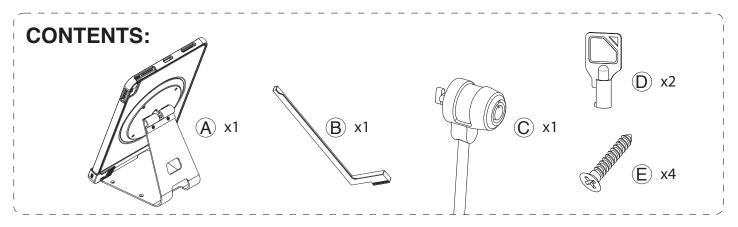


## **Anti-Theft Security Case with Stand**

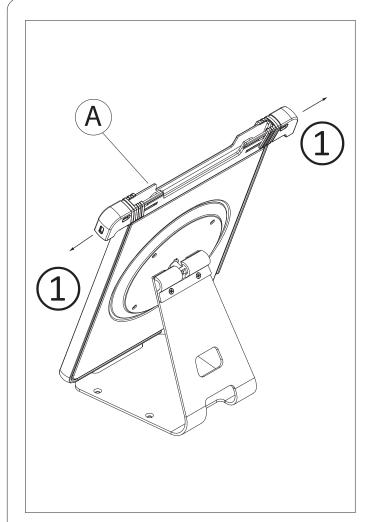
PAD-ASCS10W

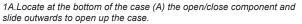
**INSTRUCTION - MANUAL** 

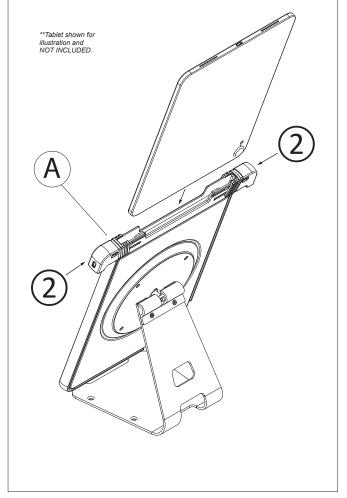


## **INSTALLATION:**

## 1. How to Open/Close Holder and Insert Tablet

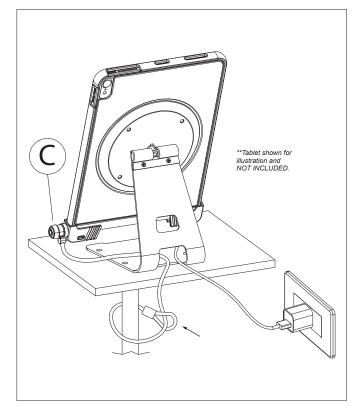




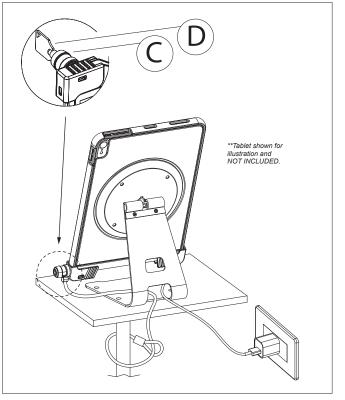


1B.Slide in your tablet device. Then, slide back inwards the open/close component to close off the case (A).

## 2. How to Setup Anti-Theft Security Cable



2A.Anchor the one end of the cable lock (C) by looping it around an immovable object.



2B. With the side of the cable lock (C), find the slot hole on the perimeter of the open/close component of the case (A) and insert. Turn the key (D) to lock and the opposite direction to unlock to the case (A).

